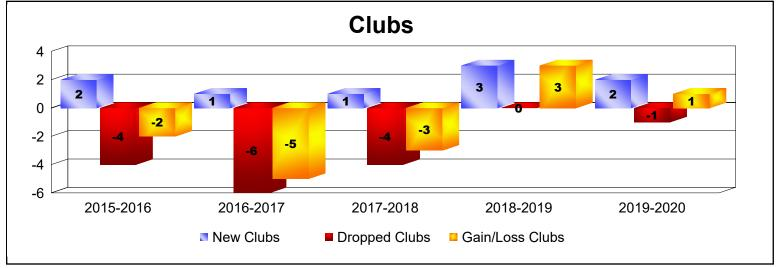
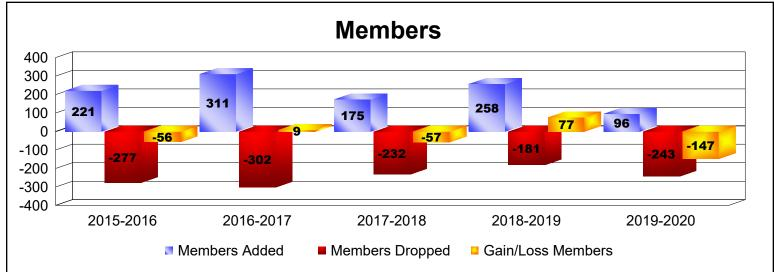
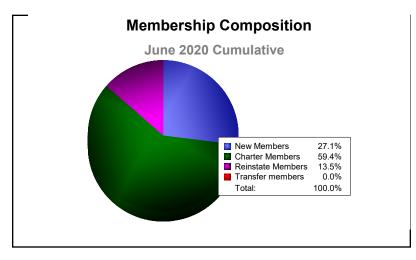
District LB 2

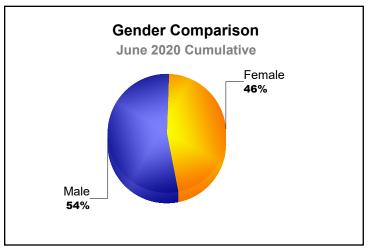
As of June 2020 Cumulative

Year	New Clubs	Dropped Clubs	Gain/ Loss Clubs	New Members	Charter Members	Reinstate Members	Transfer Members	Total Member Added	Total Members Dropped	Gain/ Loss Members
2015-2016	2	-4	-2	127	65	27	2	221	-277	-56
2016-2017	1	-6	-5	242	48	11	10	311	-302	9
2017-2018	1	-4	-3	147	22	6	0	175	-232	-57
2018-2019	3	0	3	185	63	8	2	258	-181	77
2019-2020	2	-1	1	26	57	13	0	96	-243	-147
Average	2	-3	-1	145	51	13	3	212	-247	-35









MBR0065 Page 1 of 1 7/7/2020 3:39:01AM